

How to get your Student ID Card in 5 steps?

Step 1. Logging in

Log into your student's account on the USOS website.

To go there click on this link:

https://usosweb.tu.koszalin.pl/kontroler.php? action=actionx%3Anews%2Fdef ault%28%29&lang=en

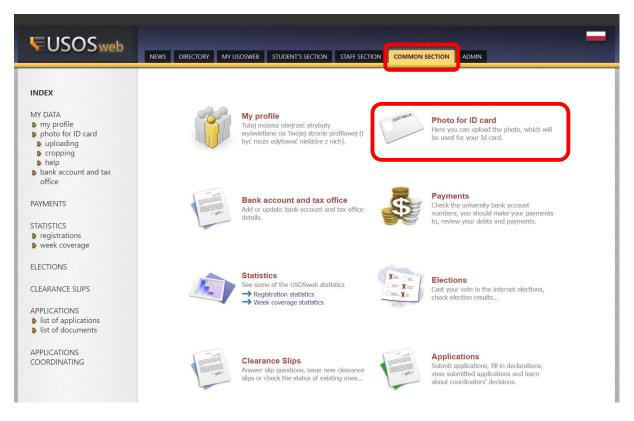


| USOS | |
|----------------------------------|------------------------------------|
| Enter your Username and Password | |
| Username: | |
| Password: | |
| Remember me | |
| CLEAR | |
| | forgotten password polska wersja |

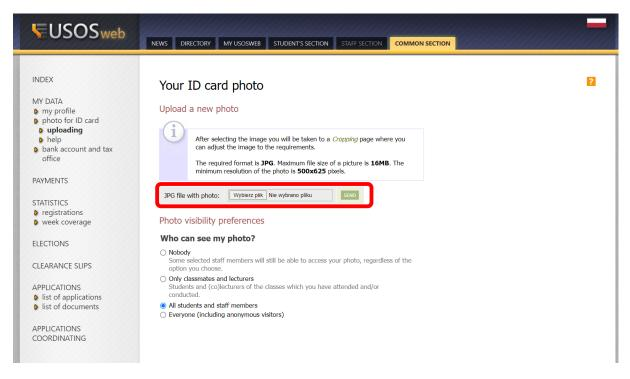
You will get your Username and Password via e-mail from the Student Affairs Office. To reset your password, please use the "forgotten password" button.

Step 2. Uploading your photo

Please choose "Photo for ID card" in the COMMON SECTION part.



Choose a photo from your device and upload it into this site:



Step 3. Printing the application form

Print out your application for a Student ID Card from the website:

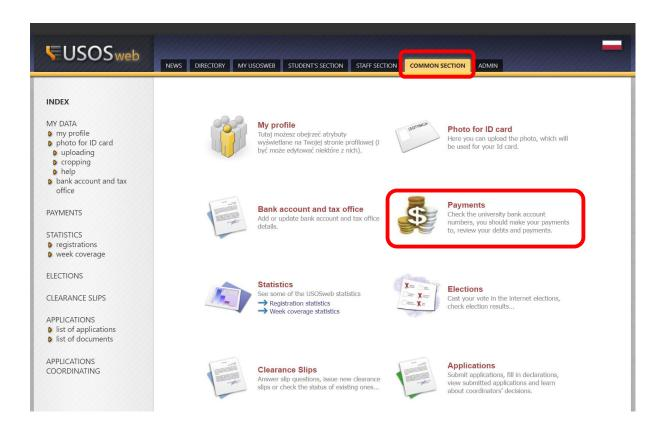
| USOS web | NEWS DIRECTORY MY USOSWEB STUDENT'S SECTION STAFF SECTION COMMON SECTION | |
|--|--|--|
| INDEX MY DATA • my profile • photo for ID card • uploading • help • bank account and tax office PAYMENTS STATISTICS • registrations • week coverage ELECTIONS • LIECTIONS • LIECTIONS • List of applications • list of documents APPLICATIONS COORDINATING | <section-header><section-header><section-header><section-header><section-header><section-header><section-header><section-header><section-header><section-header><section-header><section-header></section-header></section-header></section-header></section-header></section-header></section-header></section-header></section-header></section-header></section-header></section-header></section-header> | |

or just come to your Student Affairs Office at your Faculty and ask for the application to be printed out for you.

Remember to sing it.

Step 4. Payments

You need to pay 22 PLN for the Student ID Card. You can find your individual bank account number in the COMMON SECTION:



| USOS web | NEWS DIRECTORY MY USOSWEB STUDENT'S SECTION STAFF SECTION COMMON SECTION |
|---|--|
| INDEX MY DATA • my profile • photo for ID card • uploading • help • bank account and tax office PAYMENTS • academic bank accounts • uncleared debts • cleared debts • cleared debts • all payments • uncleared payments STATISTICS • registrations • week coverage ELECTIONS | Payments What do you want to do? |

Step 5. Collecting your ID card

When your ID card is ready to be collected you will be informed via e-mail.